
Follow the key to color the picture.



A = RedC = Yellow



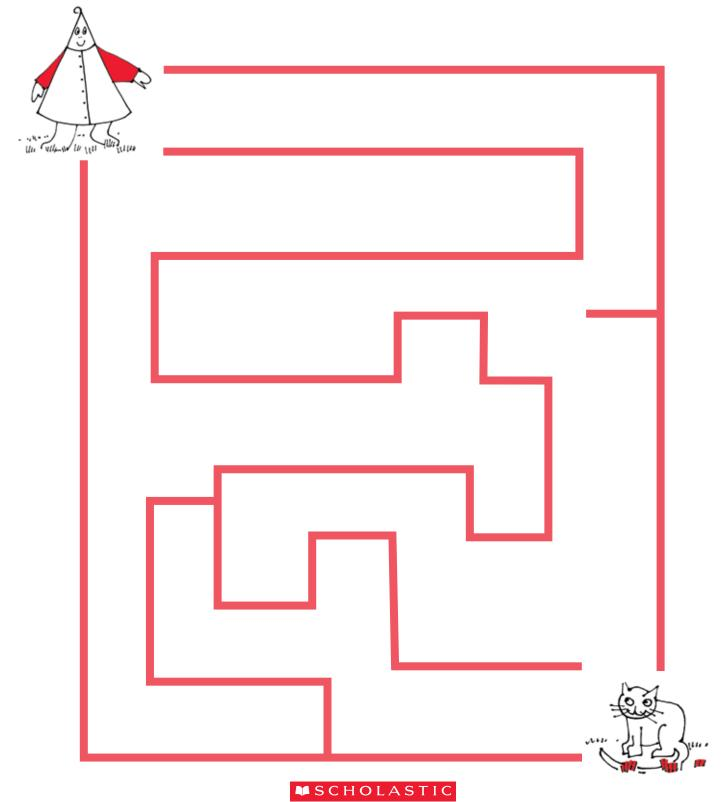


Mat sat.





Help Sam find Cat.






Trace the word.



Write the word.

Add the missing word to each sentence below.



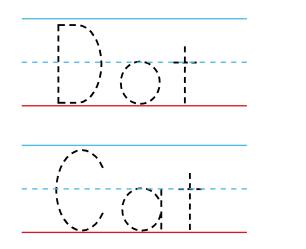
SCHOLASTIC 🗰




Fill in the missing letters.



Trace the words.






SCHOLASTIC



Trace each of the letters in the words below. Then, have a grown-up cut this page along the dotted lines.








Mix up the cutout letters. Now use the letters to make new words. Paste them into the spaces below.





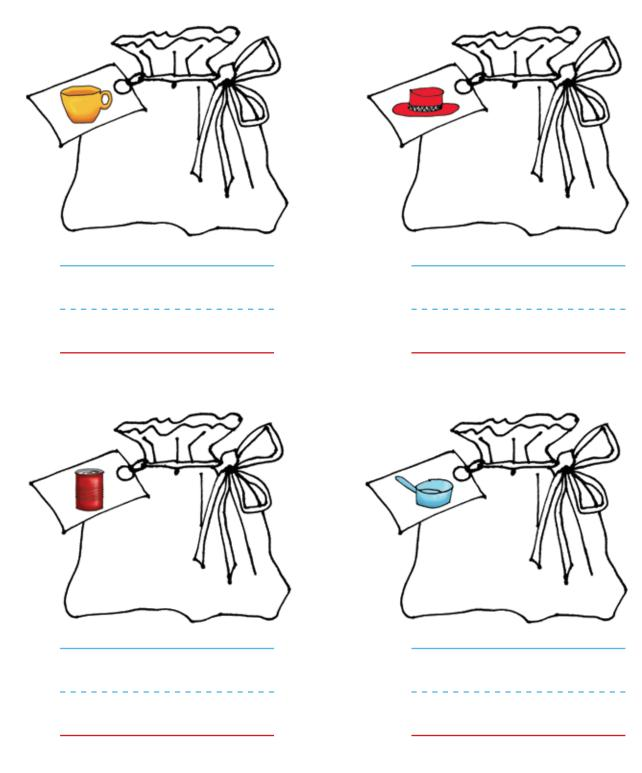
Trace each word. Then read book 4, Mac, out loud. Put an **X** over each word you hear. When you mark three **X**'s side by side, you win!

SCHOLASTIC SCHOLASTIC





Look at the picture on each tag, then write what is in the bag. Draw the item inside the bag.







Unscramble the words by connecting the dots beside each letter. Then write the word.

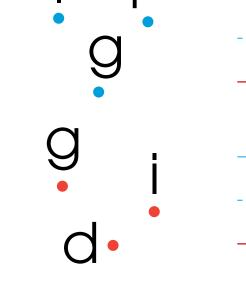




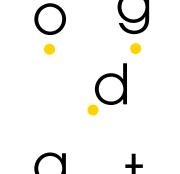















SCHOLASTIC SCHOLASTIC

Follow the key to color the picture. A = Red C = Yellow E = Blue

 $B = Orange \quad D = Green$





Muff and Mac sat on a rug.

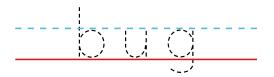


Copyright © 2017 by Bob Books Publications, LLC. All rights reserved. Published by Scholastic Inc. by arrangement with Bob Books® International, LLC. scholastic and associated logos are trademarks and/or registered trademarks of Bob Books Publications LLC.



Color all the animals. Then trace the letters in each word.









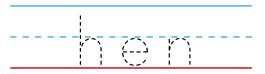




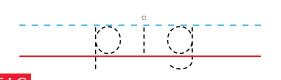















Look at each picture. Unscramble the letters to make a word that matches the picture. Write the word on the line.





Complete the silly story below by filling in the missing letters. The picture clues will help you.



SCHOLASTIC



Use the words and pictures below to write your own silly story!



